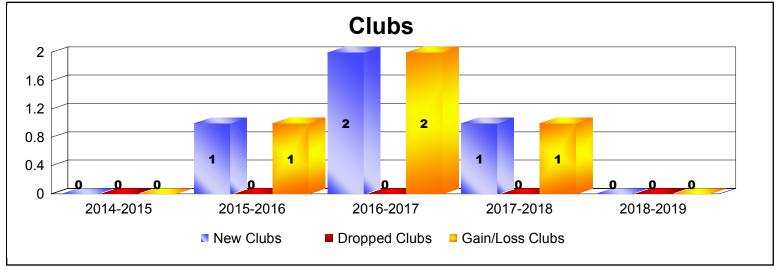
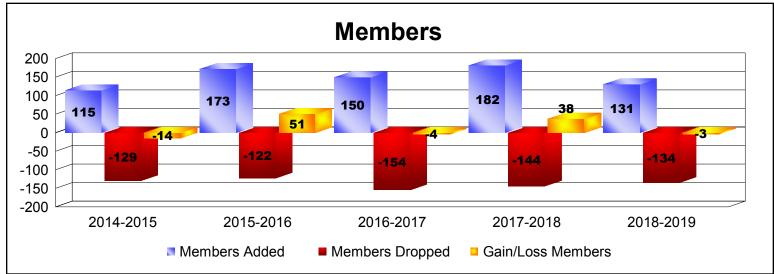
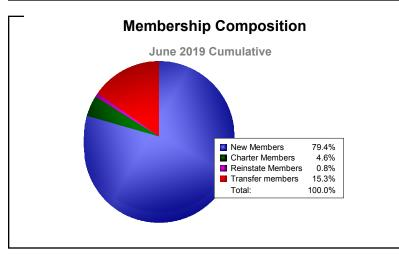
District 105 A

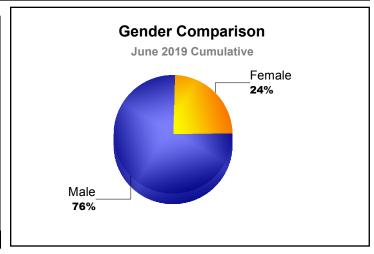
As of June 2019 Cumulative

Year	New Clubs	Dropped Clubs	Gain/ Loss Clubs	New Members	Charter Members	Reinstate Members	Transfer Members	Total Member Added	Total Members Dropped	Gain/ Loss Members
2014-2015	0	0	0	88	5	3	19	115	-129	-14
2015-2016	1	0	1	97	25	5	46	173	-122	51
2016-2017	2	0	2	76	53	12	9	150	-154	-4
2017-2018	1	0	1	146	23	3	10	182	-144	38
2018-2019	0	0	0	104	6	1	20	131	-134	-3
Average	1	0	1	102	22	5	21	150	-137	14









MBR0065 Page 1 of 1 10/3/2019 3:10:49PM